

Conference

**Wellington City Councillor - Diane Calvert** 

**Economic Development Portfolio Leader** 

Absolutely Positively Wellington City Council

Me Heke Ki Pōneke

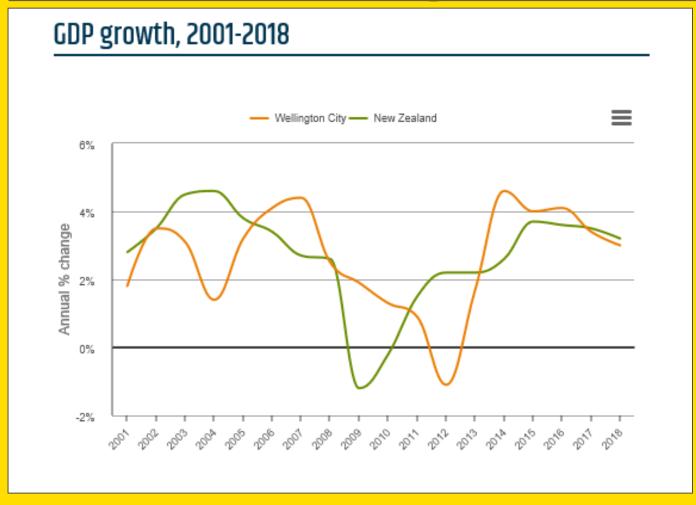
### Message

Wellington City is growing

Consumers and employers are reasonably confident

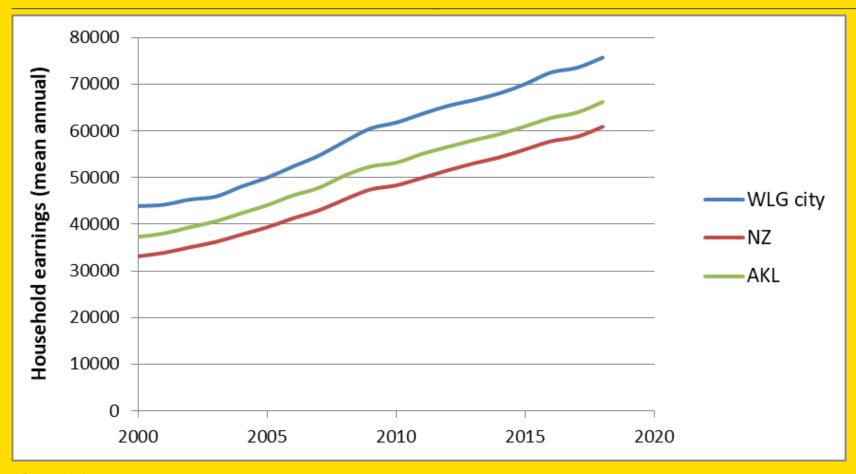
 The City faces threats (resilience and infrastructure capacity including housing and transport)

### Wellington's economy: follows NZ but with a lag



Source: Infometrics

### Household income: getting wealthier

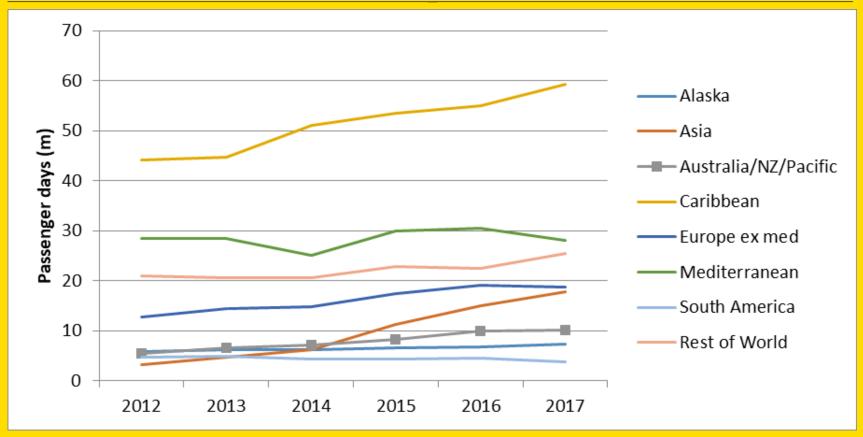


Source: Infometrics

### **Economic trends summary: steady growth**

- Drivers of growth
  - NZ's administrative services
  - Exporters are small by comparison
- Growth implications
  - Housing and infrastructure constraints
  - Regional population growing strongly

### **International cruise ship trade**



Source: Cruise Lines International Association(CLIA)

# Gateways - Centreport

Post earthquake recovery continues

Ferry terminal site?

**Transport access?** 

Working together





### **Housing and Business Development Capacity Assessment**

## **Key Findings**

- Wellington City has a realisable residential capacity of 20,294 dwellings.
- That realisable capacity is insufficient to meet projected demand over the 30 years to 2047.
- The shortfall is between 4,635 and 12,043 dwellings based on the two demand scenarios outlined in this HBA.

### Natural hazards: earthquakes are an ever present threat



Source: EXTENSIS CS BESTS GALLERY; Earthquake damaged St Johns Church Building Demolition, Karori

### **ECONOMIC DEVELOPMENT**

- Focus on what Wellington does well be authentic celebrate our uniqueness
- City set in Nature
- Arts and Culture
- Venues review
- Movie Museum
- Military Museum
- Capital City initiative
- Further strengthen Identity
- Small quirky local business craft breweries, craft food producers, Underground market.
- Can we support emerging businesses better mentoring, start up locations, access to capital

